



#### Woodridge Lake Sewer District Public Information Meeting "Beginning the Dialogue" October 2, 2010



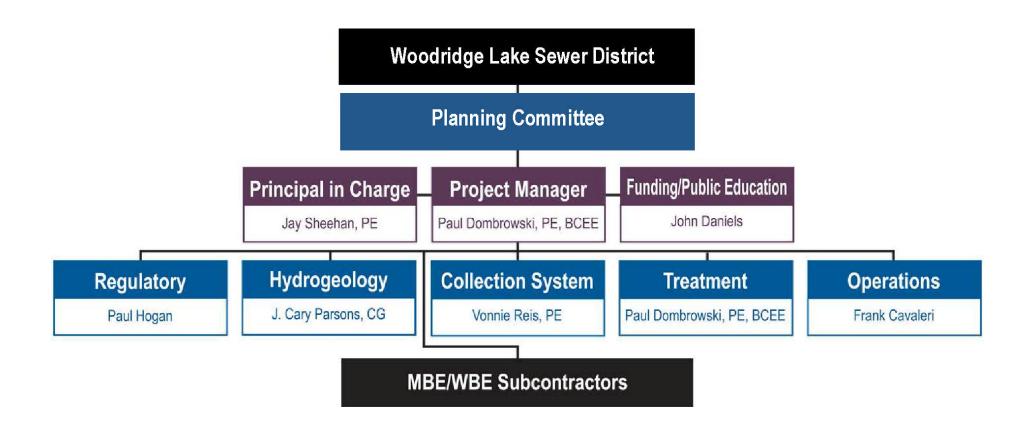
#### **Presentation Outline**

- Opening Remarks
- Description and History of the Woodridge Lake Sewer District
- Regulatory, Operating and Fiduciary Responsibilities
- Where Are We Today?
- Financial Impacts and Consequences
- What's Next?



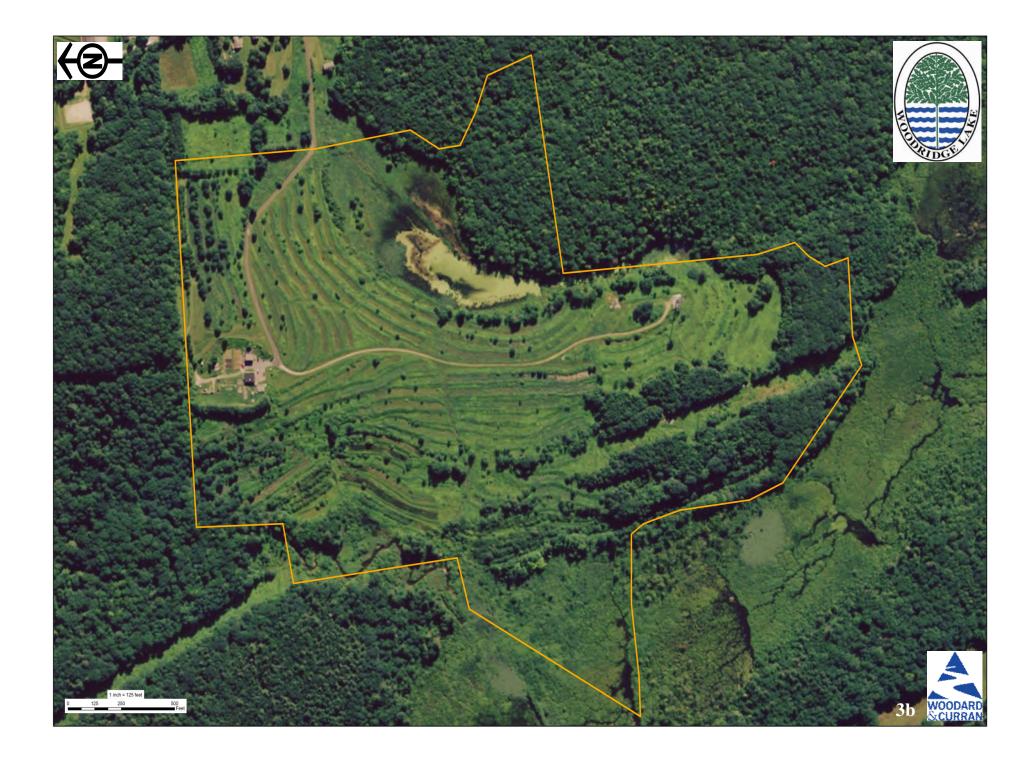









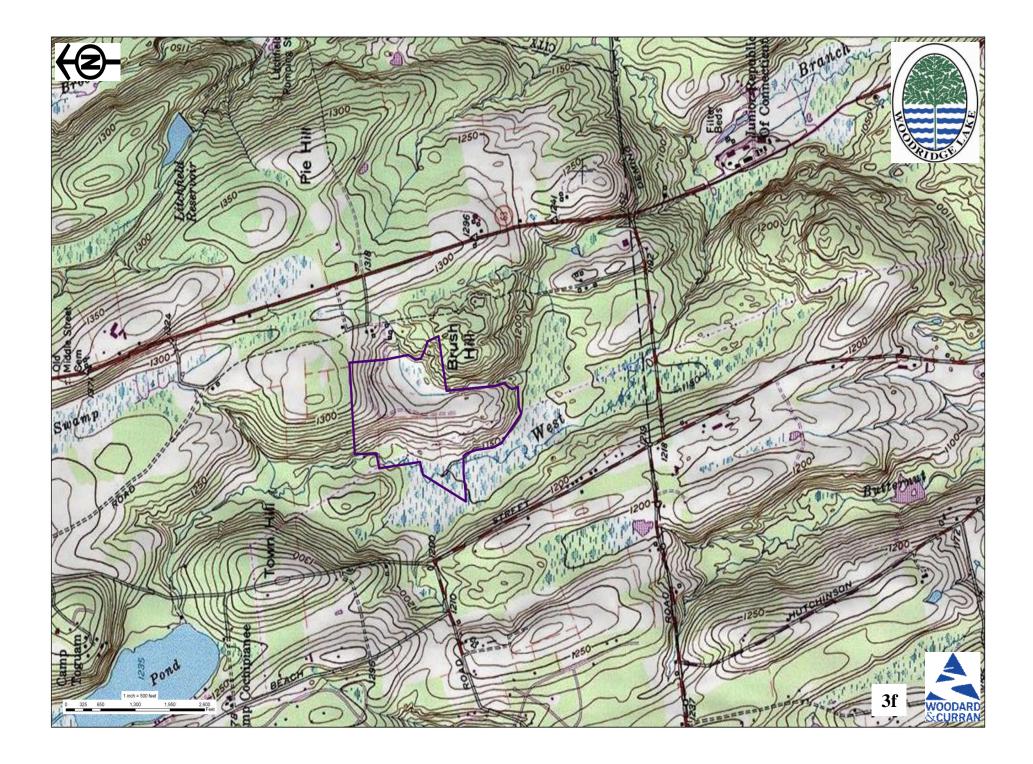


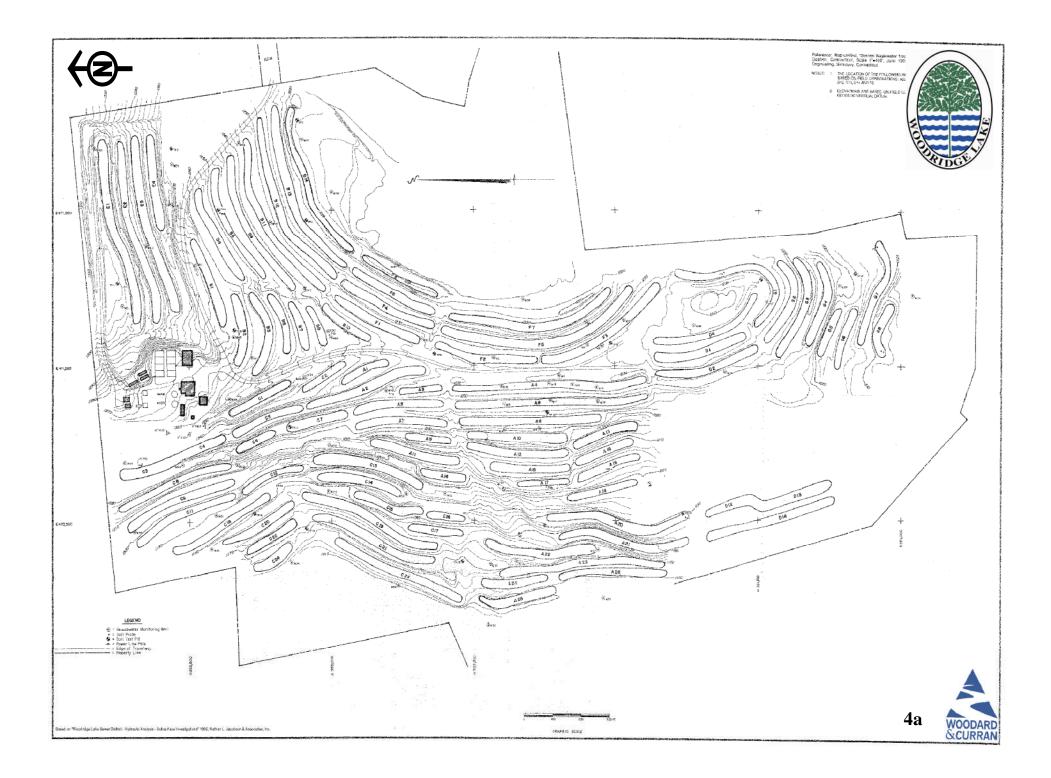




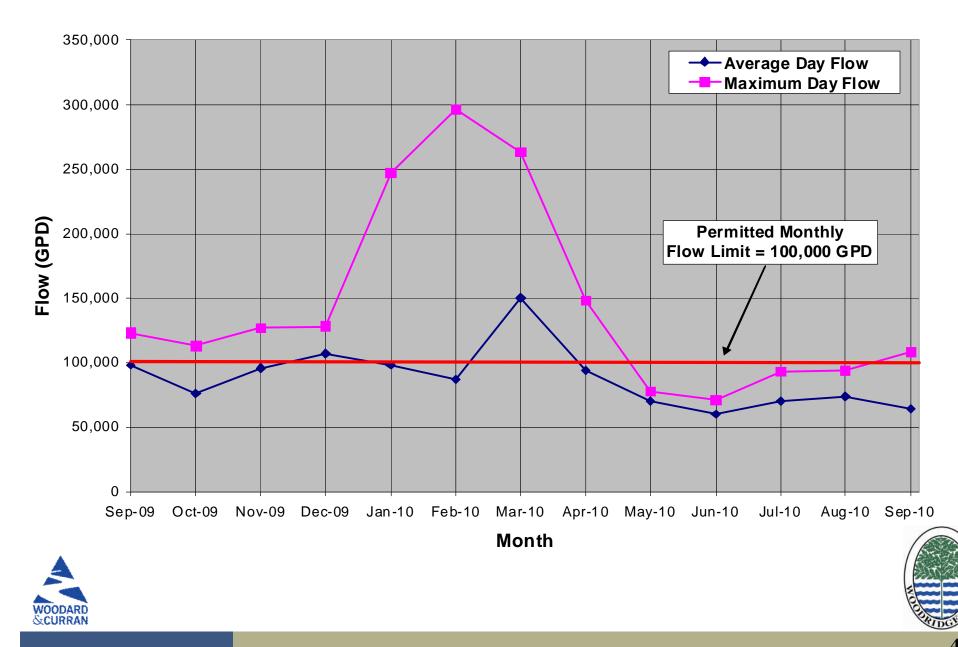


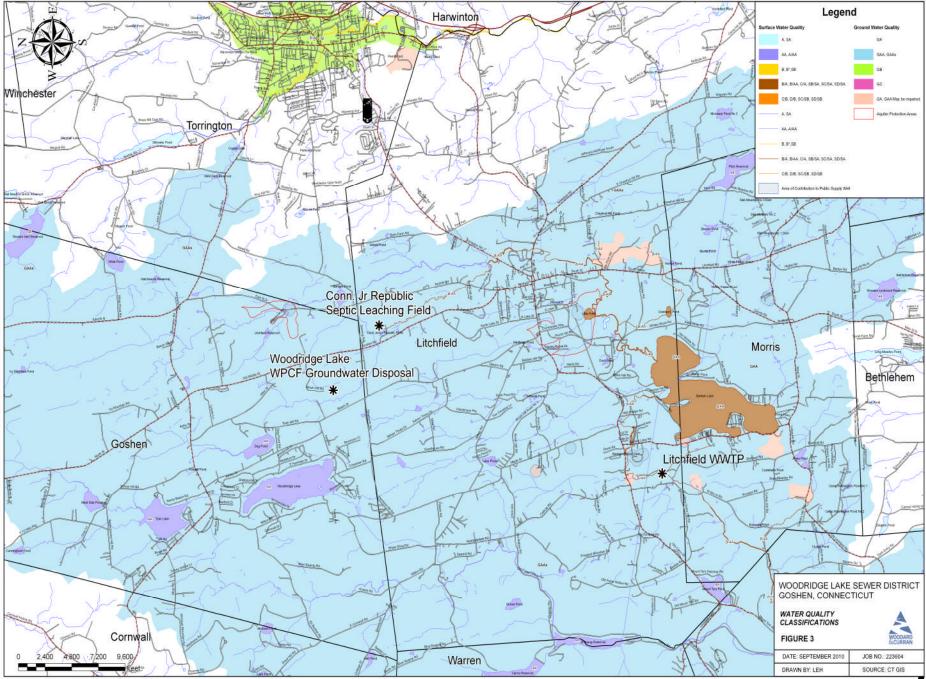






#### WLSD Average Day and Maximum Day Flows







#### **Major Reports Prepared**

- 1995 Ridge & Furrow Wastewater Disposal Facilities, Report on Hydraulic Capacity
- 2001 Engineering Report on Increase in Permitted Capacity
- 2005 Engineering Study Wastewater Collection, Treatment and Disposal Alternatives

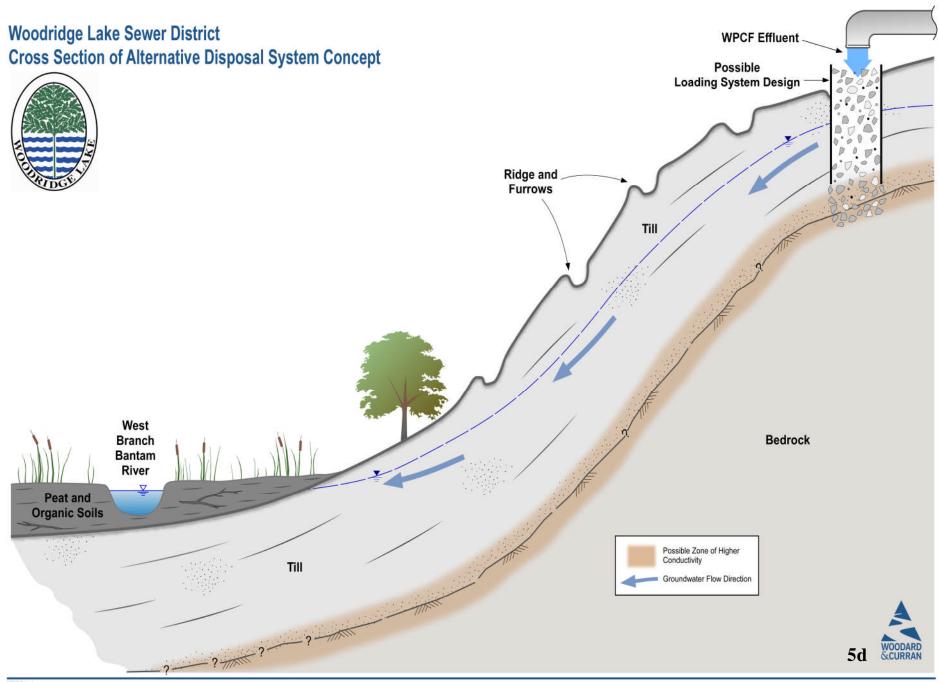




# **Facilities Planning Tasks**

- Define capacity requirements
- Collection System Evaluation (I & I)
- Disposal System Evaluation
- Treatment Facility Evaluation
- Regionalization Alternatives
- Financial Evaluation
- Public Participation Program
- Meeting and Coordination with DEP



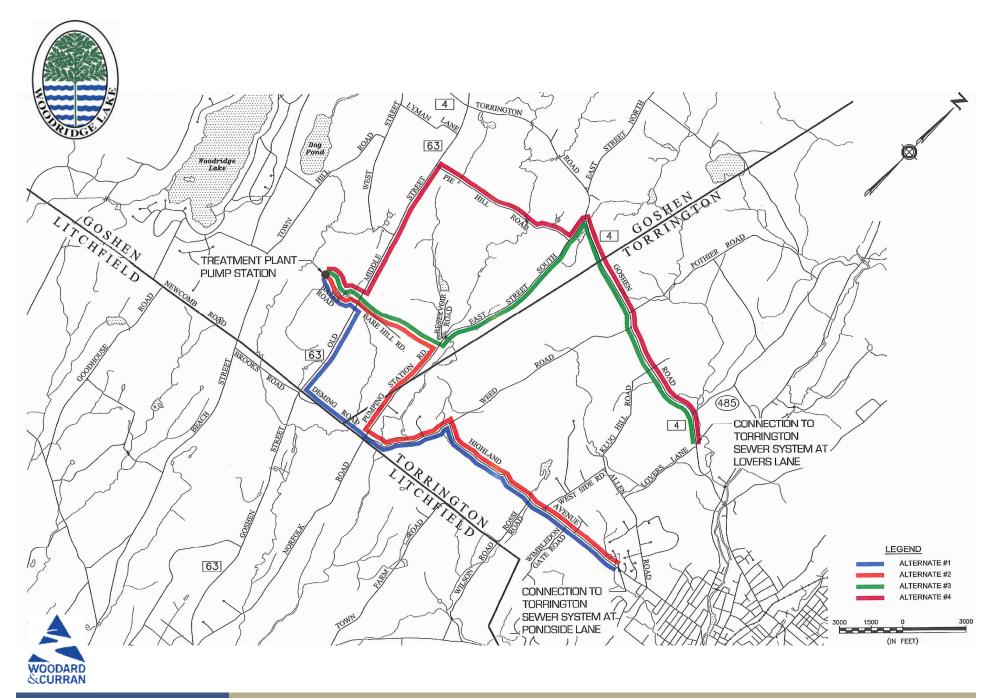




#### Wastewater Treatment Alternatives

- Sequencing Batch Reactor w/ Filters
- Two Stage Activated Sludge w/ Filters
- Membrane Bioreactor
- 5-Stage Bardenpho Process w/ Filters
- Biological Nutrient Removal Oxidation Ditch w/ Filters







### **District Responsibilities**

- Communicated with Taxpayers
- Team with consultants at W & C
- Address technical & financial challenges
- Conduct intermunicipal negotiations
- Protect long term District financial health





# **Potential Funding Sources**

- CTDEP Facilities Planning Grants
- CTDEP Clean Water Fund
- CTDEP Discretionary Collection System-Infiltration/Inflow Funding
- Green Set-Aside Funding
- USDA, Rural Development Grant and Loan Program
- Stimulus (ARRA) and Federal Infrastructure Financing Funding
- CT STEAP Funding





### **Ratepayer Impact**

- Our mill rate went up to 20% this year
- The District is aggressively seeking external funding via
  - The Qualification Based Selection Process
  - Engaging W & C with a dedicated funding expert
- A thirty-thousand foot view of future rates:
  - In-District
    - Best case ? ?
    - Worst case ? ?
  - Intermunicipal
    - Best case ? ?
    - Worst case ? ?



Schedule Revised	10/1/2010	)																																					
Task	Begin	End	Duration		2010									2011									2	201	2						2013		2014	2015					
			Duration	J/	A S	0	NI	D ,	JF	M	Α	М	J,	JΑ	\ S	0	Ν	D	Jŀ	=   N	V   /	4 1	M	JJ	Α	S	0	N	D	JF	Μ	Α	М			JF	M	Α	M
Facilities Planning	Oct-10	Jun-11	8 months																																				
DEP Review	Jun-11	Aug-11	2 months					Τ																					T										
30% Design	Aug-11	Nov-11	3 months																																				
Value Engineering	Nov-11	Jan-12	2 months																																				
60% Design	Jan-12	Apr-12	3 months																																				
Value Engineering	Apr-12	Jun-12	2 months																																				
100% Design	Jun-12	Sep-12	3 months					Τ																															
DEP Review	Sep-12	Nov-12	2 months																																				
Bidding	Nov-12	Feb-13	3 months					T																															
Construction <sup>1</sup>	Feb-13	Feb-15	24 months					T																					Τ				-	-					
Startup	Feb-15	May-15	3 months																																				
Notes:																																					_		









